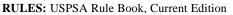


Fluffy's Revenge 2



COURSE DESIGNER: Beth Wingfield

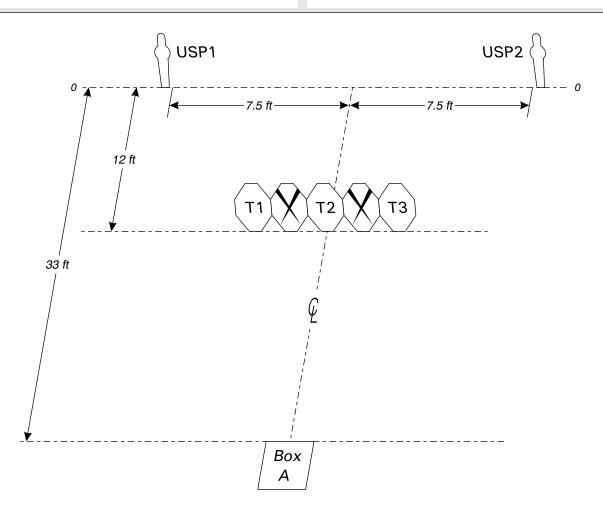
START POSITION: Standing in Box A, wrists above shoulders, facing uprange. Handgun is loaded and holstered as per ready condition in rule 8.1.1 and 8.1.2.

STAGE PROCEDURE

On signal, turn, then draw and engage targets from Box A only. $\ensuremath{\mathsf{A}}$

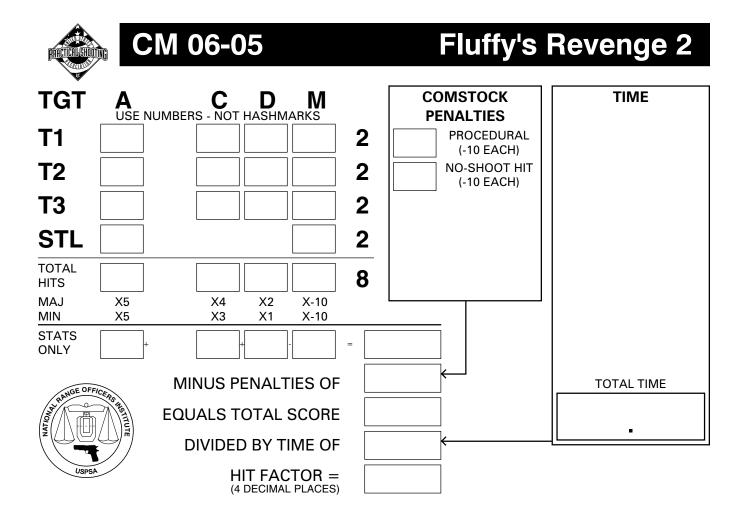
SCORING

SCORING: Comstock, 8 rounds, 40 points TARGETS: 3 Classic, 2 US Poppers SCORED HITS: Best 2/paper, KD = 1A START - STOP: Audible - Last shot PENALTIES: Per current edition of USPSA Rule Book.



SETUP NOTES: Set targets to 5 feet high at top and edge to edge. Center of T2 is center line of course. Box A is 3 feet by 3 feet.





						REMAF	IKS	
Shooter:								
RO:								
SHOOTER NUMBER	Open	Lim.	Lim. 10	Prod.	Rev.	Sing. St.	MAJOR	minor
	NAMEUSPSA							